10W Solar LED Flood light Model SSLASOLFL10UNI-LI





- Integrated Battery Design
- Highpower & Robust
- Lithium-Ion Technology
- Alu Zinc / Stainless Steel
- Different Colour Options
- Made in South Africa

The Universal Solar flood light is a slimline, compact and aesthetically pleasing which incorporates all components together classed as in integrated design.

This model is supplied with a 10w Philips SMD LED flood with a lumen output of 150lm/w.

Lighting parameters are based on 13 hours per night for your longest winter night to operate 365 days per year with intelligent Smart 365 Solar controller tchnology.

Full power with intelligent mode or 5Hrs @ 100% power & 8Hrs @ 70% Light distribution options are 30, 45, 60, 90 & 110 degrees.

The battery is designed for over 24 hours at full charge with 3 nights in Smart mode.

Battery requires 4 - 5 hours to replenish.

Each model is supplied with lasercut lettering into the cradle which can be used to highlight, name of place, street / road or place of interest or company name for branding purposes.

Our standard LED brand options are, Philips or Cree SMD LEDS.

Standard warranties on components

LEDS 5 years

Electronics 3 years

Solar panels 25 years

Poles 10 years workmanship

Battery boxes / cradles 3 years

All components have an option to extend its warranties.

Local content 60 - 70%

SPECIFICATIONS

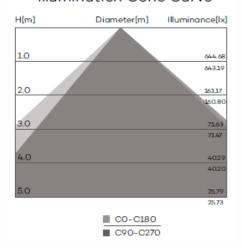
| | POWER | 10W |
|---------------------------|--|-------------------------------------|
| LIGHT | LED | Philips Lumileds |
| | IP RATING | IP66 |
| | FLUX @ CCT 5000k | 1300 lumen |
| | WARRANTY | 5 years |
| | CRI | 70 / 80 |
| | OPTICAL CONTROL | PMMA Lenses & glass |
| | AVERAGE LIFE SPAN | 10 years |
| | OPERATING TEMPERATURE | -30 Deg~ + 45 Deg |
| | MOUNTING HEIGHT | 3 - 4m above ground |
| | BEAM ANGLE | 30 , 60, 90 & 110 degrees |
| | POLE TO POLE DISTANCE | 14 - 15 meters |
| BATTERY | LITHIUM FERRO PHOSPHATE | LIFEPO4 |
| | VOLTAGE | 12.8V |
| | CAPACITY | 230.4Wh |
| | CYCLES | 2000 - 4000 |
| SOLAR PANEL | RATED POWER | 50w Poly |
| | VOLTAGE AT MAX POWER | 18V |
| | CURRENT AT MAX POWER | 2.78Amp |
| CONTROLLER | CHARGE TYPE | PWM Smart 365 |
| | DIMMING | Intelligent IC - 100 / 70 / 50 / 30 |
| | DAY NIGHT SENSORS | Integrated into controller |
| | LIGHTING PARAMETERS | 4 stage Programmable |
| | | IP 68, Temperature compensation |
| | ELECTRICAL PROTECTION | Overheating, overcharging and |
| | | Over discharging protections |
| BRACKETING AND BATTERY | Alu Zinc and powder coated, | |
| | Manufactured in an SABS approved facility with ISO 9001 3CR12 Stainless steel optional for coastal environments | |
| BOXES | | |
| | | |
| POLE | Galvanized steel ,3m pole with flood light collar - 76 - 60mm | |
| Powder Coating | Optional | |

10W Solar LED Flood light Model SSLASOLFL10UNI-LI

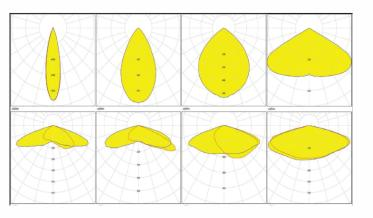
LED Flood



Illumination Cone Curve




Distribution Curve Flux



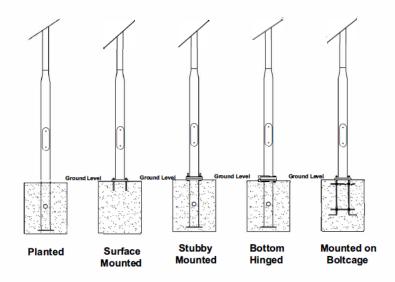
Battery Technology- 3.2V Lithium LIFEPO4 Cells



Solar controller - PWM Intelligent Smart 365



Pole mounting options



Components certifications

LM-79 LM-80 TM21 **IP66 IP68**



